Mobile Applications Development

Higher Diploma in Science in Computer Science



Eamonn de Leastar (edeleastar@wit.ie)

Department of Computing, Maths & Physics Waterford Institute of Technology

http://www.wit.ie

http://elearning.wit.ie





Assignment Update

Dates

- Final Due Date Tuesday, 7th January
- Demo Wednesday 8th January
- Demo Schedule to be published on Moodle
- Approx 20 minutes

Application Domain

- Your Choice!
- Perhaps Summer School App :
 - Donation

or

Summer School App you chose

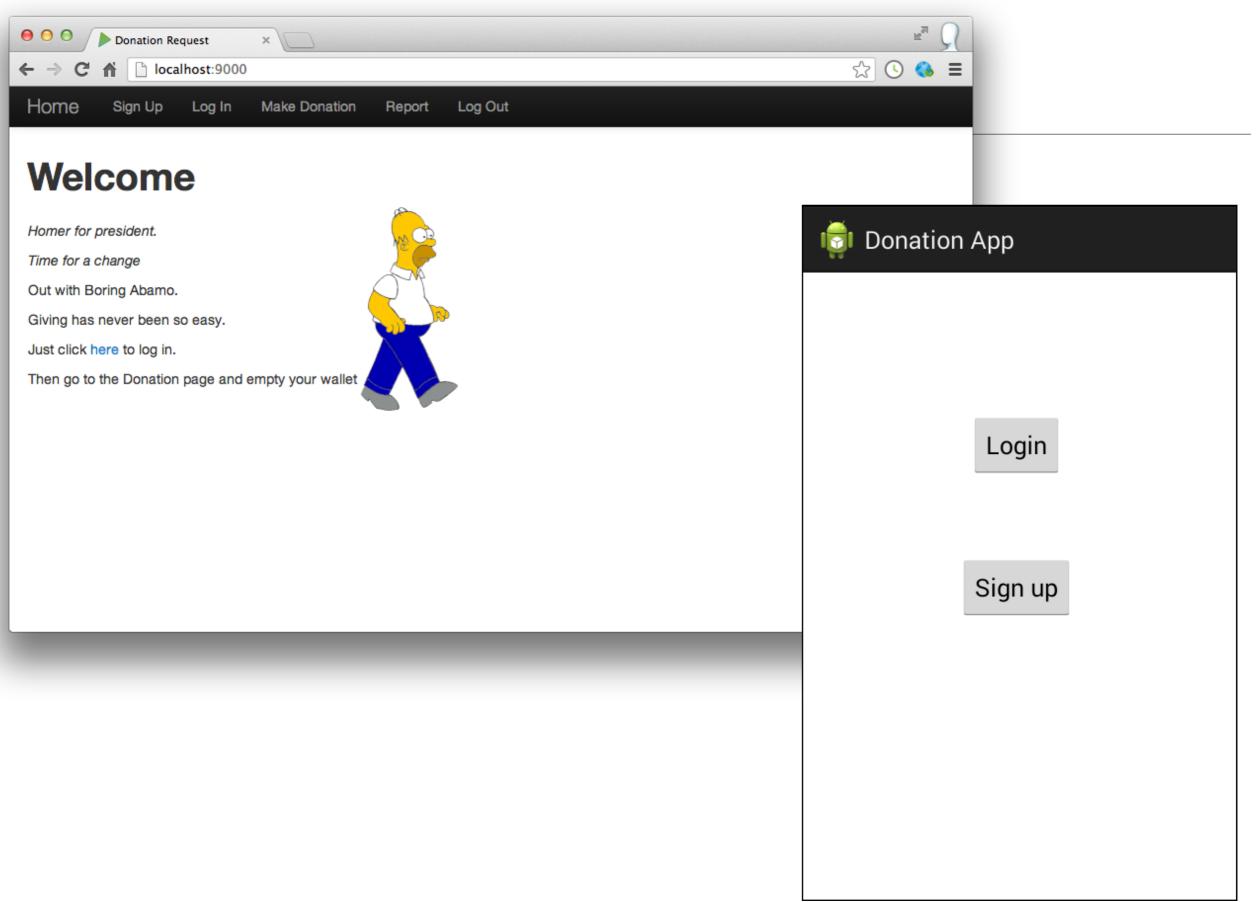
or

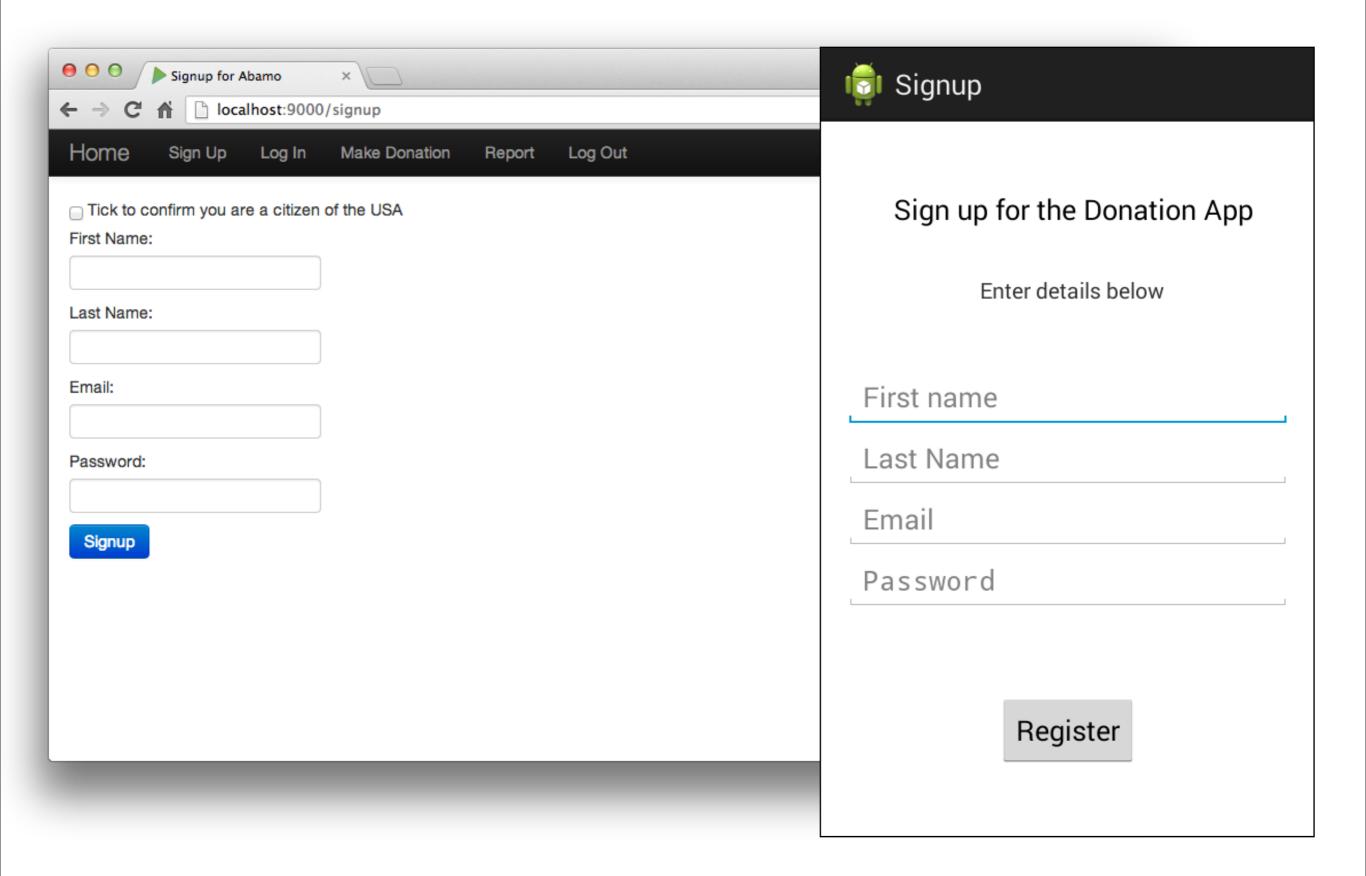
New Application Domain

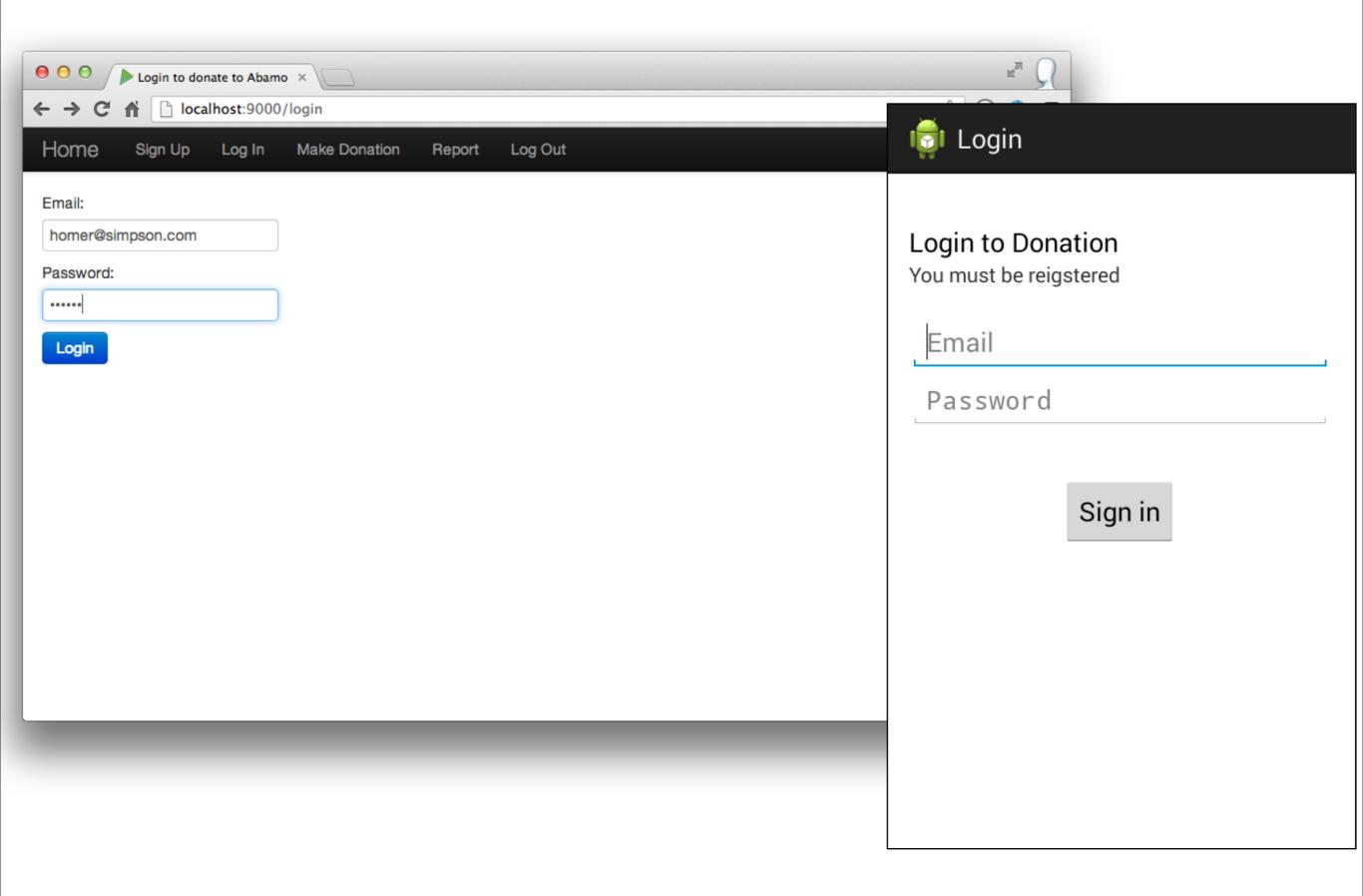
Assignment Rubric for Donation Service/App

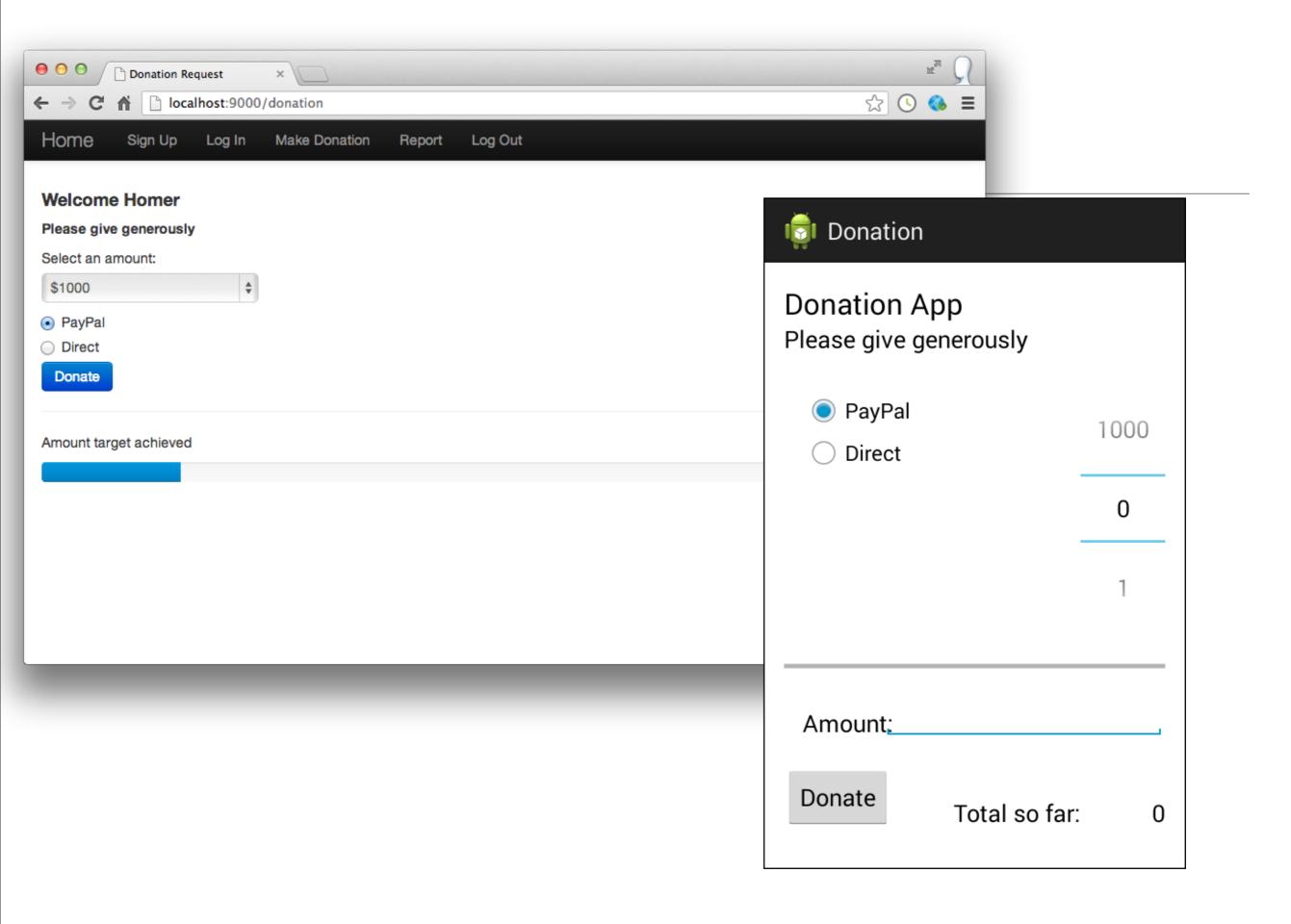
Standard	Web App [25%]	Service API [25%]	Android Service usage [20%]	Android Features [30%]
Baseline	Story 1-7 (Bootstrap 2)	No API	none	Donation App V3 (welcome, signup, login, donate, report) + Local Database (See Exercises in lab08 for starter code)
Good	Story 8-10 (Bootstrap 2)	Standard API	AsyncTasks	Donation App V6 + Multiple Candidate Support
Excellent	Story 11 (Bootstrap 3)	+ Admin API	+ Services	+ Admin User Support
Outstanding	Story 12-13 (Bootstrap 3)	+ Secure API	+ Secure	Secure

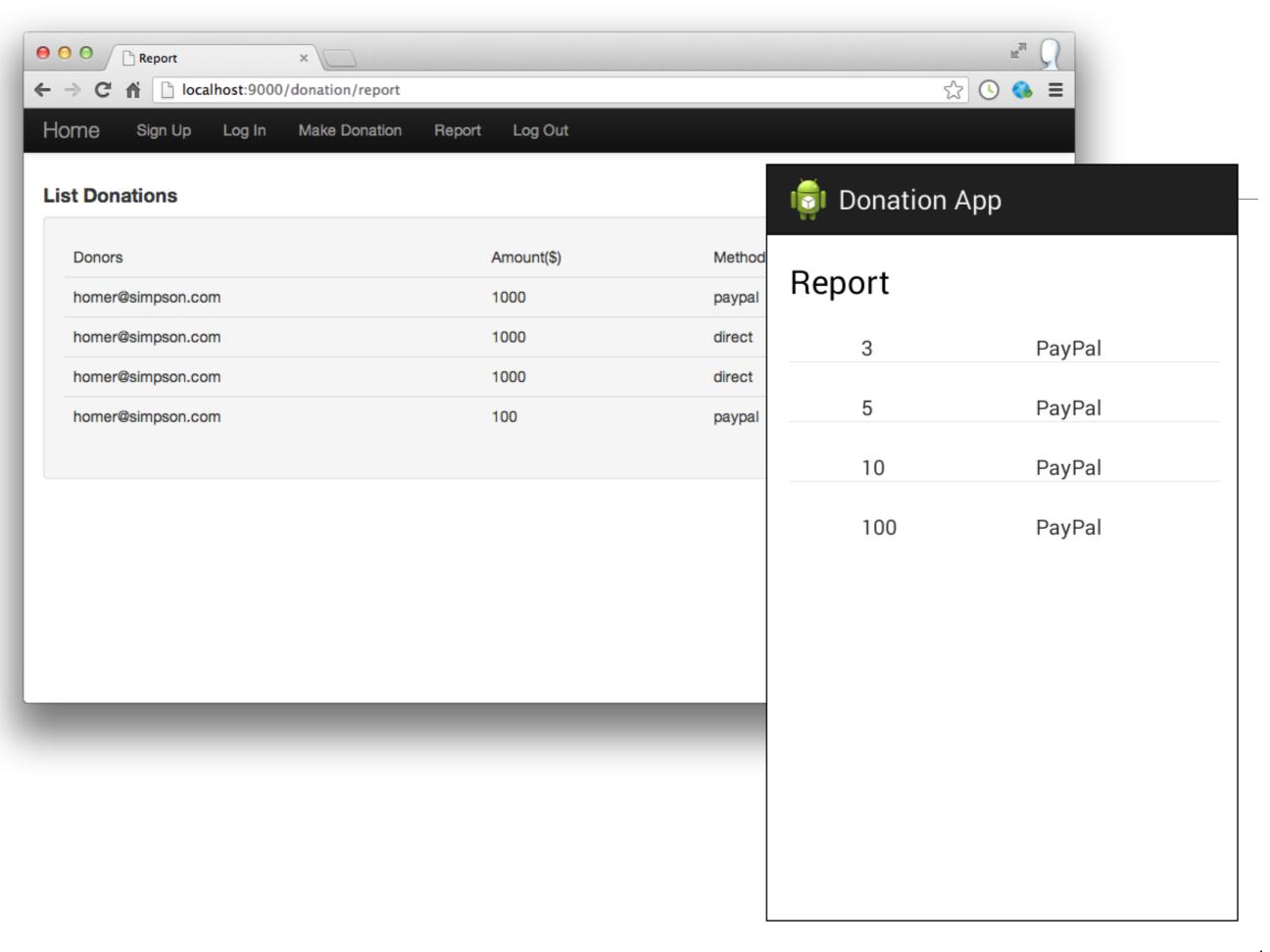
Donation Screenshots











Donation Stories

Candidate Stories - Baseline

• Story 1:

- Provide for additional user profile information:
 - Age
 - Location (a simple string)
- User to provide this additional profile information signup.

• Story 2:

Report to contain extra columns showing full details of donors.

• Story 3:

 New menu tab in navigation bar - to appear only when user has logged in - which will allow user to 'edit' his/her details

• Story 4:

 Menu tab to be 'context sensitive'. i.e. Start screen it should only display 'Login' & 'Signup'. Once logged in, menu should be 'Make Donation', 'Report', 'Edit Details'

• *Story 5:*

Deployed to cloudbees

Candidate Stories - Good

• *Story 6:*

- Provide for standard address in user profile information:
 - i.e. address line 1, 2, country, postal code etc...

• *Story 7:*

- Before report is generated, user can 'filter' based on
 - age range (come up with scheme here)
 - country or other interesting criteria
- Report will then only contain donations that match user entered criteria

• Story 8:

Introduce 'Candidate' into model to which users make donations.
 Users can only donate to one candidate, which they select when they sign up. Candidate list set up in 'data.yaml' file.

• Story 9:

 A full data set is provided in data.yaml - including numerous candidates, users (donors) and donations

Candidate Stories - Excellent

• Story 10:

 Users can donate to multiple candidates, selecting the candidate on the 'make donation' page

• Story 11:

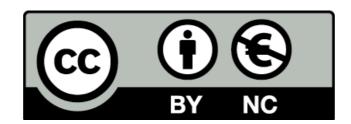
 A special admin user account is provided - username: 'admin', password: 'secret'. This user can see a report listing all users on the system and all candidates. This user cannot make donations.

• Story 12:

The admin user from story 11 can create new candidates. Additionally, introduce an 'office' for which a candidate may run. The admin user must specify the candidate details (name etc)+ office they are running for.

• Story 13:

Deployed to heroku



Except where otherwise noted, this content is licensed under a Creative Commons Attribution-NonCommercial 3.0 License.

For more information, please see http://creativecommons.org/licenses/by-nc/3.0/



